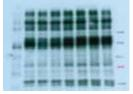


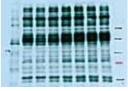
Professional Gel Scanner



The Bio-5000 Plus provides high image quality with superb features: 4800-dpi resolution, 48-bit color depth, 0.05D-3.7D & 3.77 Dmax.

With resolution that reaches up to 4,800 pixels per inch, the Bio-5000 Plus can surely present scanned images of the light area in incredibly crystal-clear, accurate, and extra detailed ways. Also, it is capable of delivering full 48-bit depth color for richer and smoother tonal values, and a minimum density (Dmin) of 0.05D allows users to capture details in light areas, as well as accurately represent gradation from originals without sacrificing details of the image.





General Scanner

Microtek Bio-5000 plus

Supports multi categories of application examples

The Bio-5000 Plus is capable to scan Electrophoresis gels stained with Coomassie blue staining, or autoradiography, silver-stained SDS PAGE, etc.

Removable Glass Holder

The Bio-5000 Plus is equipped with a specially designed leak-free and removable glass holder that can be easily moved, cleaned, and washed under water.



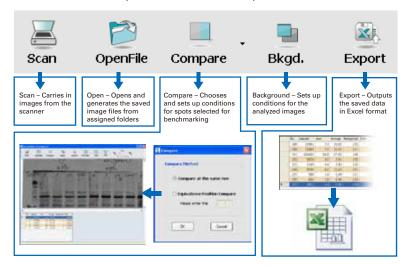
Bio-5000 plus

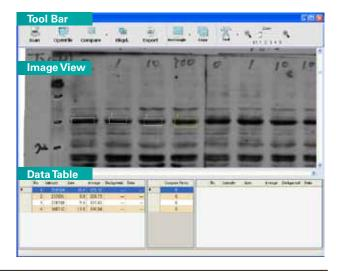
- Energy-saving LED light source
- Specially-designed removable leak-free glass holder
- Delivers accurate images for both dry and wet gel samples
- Dual-scan beds 8" x 10" for Gel & Transparent film / 8.5" x14" for Reflective
- 0.05D ~ 3.7D, 3.77 Dmax
- Microtek's patented E.D.I.T.™ for distortion-free glassless film scanning
- Smart Auto Focusing technology



Powerful Software Features

Introduced with unique software MiBio, users are capable to deal with many biological analyses under a user-friendly surface (Windows only). The utility provides extra value-added turnkey solutions to each case study.





Specifications

Scanner Type Image Sensor Scanning Mode Resolution

Flatbed scanner

CCD

48-bit color, 16-bit grayscale (internal/external) Optical: 4800 dpi (5 um spot size, 94 lp/mm)

Hardware: Up to 4800 x 9600 dpi Default: 300 dpi

Light Source LED

Interface Hi-Speed USB (USB 2.0)

Reflective: max. 8.5" x 14" (216 mm x 356 mm) Scanning Area Transparency: max. 8" x 10" (203 mm x 254 mm) **Scanning Speed**

21.57-sec./ 8" x 10"

Optical Density Dimensions

Environment

(at 300-dpi in grayscale for gel scanning) Transparency: ≥0.05D ~ 3.7D, 3.77 Dmax 22.3" x 15.1" x 6.3"

(567 mm x 385 mm x 158 mm) 26.4 lbs. (12 kg.)

Net Weight Platform Windows

Operating temperature: 41° to 104°F

(5° to 40°C)

Relative humidity: 20% to 85%

System Requirement

- CD-ROM drive (for installing software)
- · Color display with 24-bit output capability
- 512 MB RAM or more (1 GB is recommended)
- Pentium IV PC or higher with USB 2.0 port
- 300 MB or more of free hard disk space
- Windows 8, 7, XP and Vista

Included Software

- Microtek® ScanWizard™ Bio
- Microtek® MiBio
- Adobe® Acrobat® Reader

* For more details on product, please contact your local Microtek sales or dealers.













No. 6 Industry East Road 3, Science-Based Industrial Park, Hsinchu 30075, Taiwan Tel: +886-3-577-2155 Fax: +886-3-577-2598 http://www.microtek.com

